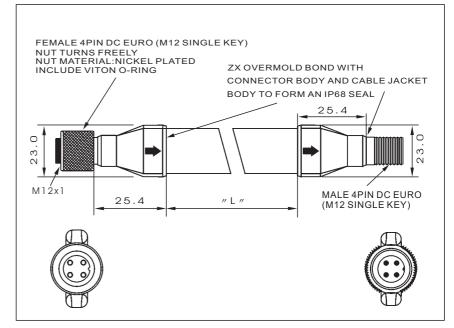
# **CABLE EXTENSIONS, IP68 (M12 TO M12)**

## View

- Euro-style (female) Euro-style (male) screw locking with (auto) securing safety nut Cable Extensions
  - with screw-lock and moulded cable
  - Black

## **Dimensional data**



MALE				FEMALE				
PIN1	PIN2	PIN2 PIN3 PIN4		PIN1	PIN2	PIN3	13 PIN4	
BRN	WHT	BLU	BLK	BRN	WHT	BLU	BLK	

Withdrawal Force/Contact:

#### **Technical Data**

Application Class: GNA acc. To DIN 40040

(-40 °C /+90 °C / ≤ 100%rF) Protection:

IP 68 Moulded Body: PVC self-extinguishing Water Pressure Resistance: 10 bar

Nominal Power: Insulation Group: C acc.to VDE 0110

Contact Resistance:  $\leq$  5m  $\Omega$ Nominal Voltag: 250VAC

Test Voltage: 2+3poles, 2.0 KV eff./60s. Locknut: Nickel plated brass CuZn, 3 microns silver-plated Contact:

4+5poles, 1.5 KV eff./60s.

≥ 3N

Insulation Resistance: >10<sup>9</sup>Ω and 0.25 microns gold-plated

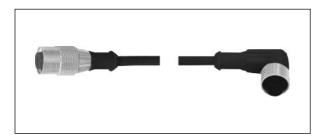
Insertion Force/Contact: ≥ 3N CSA certified: 219967

Poles female/male Color Code Guage Stranding mm(width) Material  R-FS4TZ+ MS4TZV71xx/Flat  A Color Code Guage Stranding mm(width) Material  1=brown 2=white 3=blue 4=black  0.71mm² 40 x \$\phi\$ 0.15 20.0 PVC		Catalog Number							
R-FS4TZ+ MS4TZV71xx/Flat  Temale/male  Guage Stranding mm(width) Material  1=brown 2=white 3=blue 4=black  0.71mm² 40 x \$\phi\$ 0.15 20.0 PVC	Part No.		Dalaa	Face View	Color Code	Conductors		Outer Jacket	
R-FS4TZ+ MS4TZV71xx/Flat  4  1=brown 2=white 3=blue 4=black 0.71mm² 40 x \$\phi\$ 0.15 20.0 PVC		r ait-ino	Poles	female/male	Color Code	Guage	Stranding	mm(width)	Material
			4	(1) (2) (3) (4) (1) (1) (1) (1) (1) (1) (1) (1) (1) (1	2=white 3=blue	0.71mm²	40 x	20.0	PVC

Standard length: 0.3m, 0.6m, 1.0m, 1.5m, 2.0m. Other cable length or cable specifications on request.

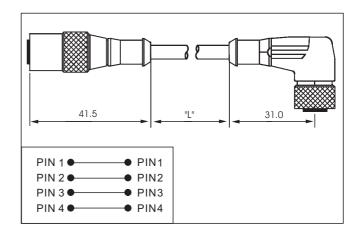
# CABLE EXTENSIONS, IP68 (M12 TO M12)

# View



- Cable Extensions
   Female euro-style (M12) screw locking with (auto) securing safety nut
- Female euro-style(M12) right angle style Screw locking with(auto)securing safety nut

# **Dimensional data**



### **Technical Data**

Body:

Application Class: HNA acc. to DIN 40040 Shock: IEC-68-2-27

(-25 °C/+ 90 °C/  $\leq$  100%rF) Vibration: IEC-68-2-6 TPU, self-extinguishing Contact Resistance:  $\leq$  5m  $\Omega$ 

Normal Power: 4A Dielectric Withstanding

Normal Voltage: 250VAC/300VDC
Securing Safety Nut: Nickel plated brass

Voltage: 2KVAC RMS/60sec

Protection: IP 68, NEMA 6P Insulation Resistance:  $> 10^9 \Omega$ 

(only in full locked position) CSA certified: 219967

# **Order Information** Conductors Outer Jacket (4 pole female (4 pole female Poles Part -No Color code insert front view) insert front view) Guage Stranding φmm Material 1=brown R-FS4TZV07xx+ 2=white 0.25mm<sup>2</sup> 32 x 0.10 5.0 PVC 4 R-FA4TZV07xx 3=blue 4=black